at S Series //375W/380W/385W 9BB HALF-CELL MONO PV MODULE



SUNERGY USA WORKS LLC

Founded in 2008, Sunergy is a manufacturer of high-performance photovoltaic products. With 12 manufacturing bases and more than 20 branches around the world, the company's business covers modules, photovoltaic power stations and EPC. Sunergy products are available in over 120 countries and regions and are used extensively in ground-mounted power plants, commercial & industrial rooftop PV systems and residential rooftop PV systems.

QUALIFICATIONS AND CERTIFICATES

















IEC61215 / IEC61730 / IEC61701 / IEC62716 / IEC62804 ISO 9001: 2015 Quality management

systems;

ISO 14001: 2015 Environmental management systems;

OHSAS 18001: 2007 Occupational health and safety management systems;

Sunergy Advantages



Power attenuation rate surpass than industry standards

As the CTC randomization test, our attenuation rate is 1.81%, 0.31% and 0.34% in the 1st,2nd and 3rd year, which is much less than the national standard value of 2% and 0.55%



Overflow tank can be waterproof

The excess silicone will flow into the overflow tank, can reduce 3% water vapor entering the panels



Stronger frame

The C side of the frame contains curved hook reinforcement, enhanced the mechanical load strength by 10%



Current grading

Current classification effectively avoids 2% power loss caused by current mismatch during installation, achieving max output power

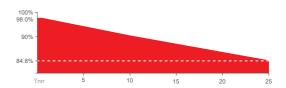


IP68 junction box

IP68 junction box offer perfect waterproof performance

LINEAR PERFORMANCE WARRANTY

- 12 Years Manufacturing Warranty
- 12 Years 92.0% Power Output
- 30 Years 84.8% Power Output



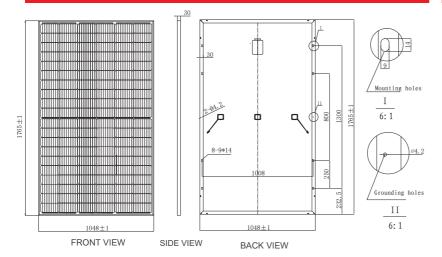









MECHANICAL DRAWINGS

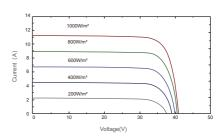


MECHANICAL SPECIFICATION

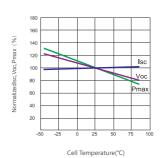
Cell Type	Mono Crystalline 166x83mm
Number Of Cells	120 (6x20)
Dimensions(AxBxC)	1765x1048x30mm
Weights	20.5kg
Glass	3.2mm Tempered Low Iron Glass
Aluminium Frame	Anodised Aluminium
Junction Box	Split Junction Box (IP68 ,three diode)
Connector	Mc4 Compatible
Output Cables	4.0mm²,+300mm,-300mm Customized Length

I-V CURVES





Power voltage current curve at different temperature



PACKING CONFIGURATION

Container	40' HQ
Pieces Per Pallet	36
Pallets Per Container	24
Pieces Per Container	888

ELECTRICAL CHARACTERISTICS

Module Type	370W	375W	380W	385W	
	STC NOCT	STC NOCT	STC NOCT	STC NOCT	
Maximum Power At STC(Pmax)	370W 278.1W	375W 281.9W	380W 285.6W	385W 289.4W	
Short Circuit Current(Isc)	11.26A 9.10A	11.34A 9.16A	11.42A 9.23A	11.51A 9.30A	
Open Circuit Voltage(Voc)	41.3V 38.5V	41.5V 38.7V	41.7V 38.9V	42.0V 39.2V	
Maximum Power Current(Impp)	10.76A 8.62A	10.84A 8.69A	10.92A 8.75A	11.00A 8.82A	
Maximum Power Voltage(Vmpp)	34.4V 32.3V	34.6V 32.5V	34.8V 32.7V	35.0V 32.8V	
Module Efficiency	20.00%	20.27%	20.54%	20.81%	
Power Tolerance	0~+5W	0~+5W	0~+5W	0~+5W	
Maximum System Voltage			VDC 1500V		
Maximum Series Fuse	20A				
Increased Snowload Acc.to lec 61215			5400Pa		
Operating Temperature	-40~+85°C				
Number Of Bypass Diodes	3				
Norminal Operating Cell Temperature(N	oct) 45°C±2°C				
Temperature Coefficient Of Pmax		-0.36%℃			
Temperature Coefficient Of Voc		-0.29%℃			
Temperature Coefficient Of Isc		0.05%℃			

STC: 1000W/m2 irradiance, 25°C cell temperature, AM1.5. NOCT: Irradiance at 800W/m², Ambient Temperature 20°C , wind speed 1m/s .



